# «eAccess» The electronic access system







# Table of contents

Glutz – secure and convenient solutions for people and buildings	4
The wireless online access solution: simple, secure and convenient	5
Suitable for every building	6
Bespoke solutions	7
Convenient living	8
Work securely and flexibly	12
Simple programming	16
Intelligence in the palm of your hand	18
Secure and reliable technologies	19
For smaller organisations or dwellings	20
For medium-sized organisations, commercial or residential buildings	21
For larger organisations or commercial buildings	22
Multipoint capability: controlled access from a PC	24
Benefits of battery operation	25
Performance for programming	26
Identification media for convenient access	27
Purposeful control – simple communication	30



# Glutz – secure and convenient solutions for people and buildings

The world is changing, as is the way we do business and how we live. There is increasing demand from our customers for investment security, sustainable construction, connected homes and individual living services.

The driving forces behind these development are trends such as digitalisation, increased social mobility and a growing need for security, but also an ageing society. This in turn calls for secure and convenient access solutions that are highly flexible too.

The Glutz portfolio meets all these requirements perfectly. It is tailored to meet the challenges of the future and thus enables us to provide solutions for secure and convenient access.

As an internationally renowned company, Glutz has been combining craftsmanship, technology, design and customer service for over 155 years to provide complete solutions for secure and convenient access.

In-house development and production of locks, fittings and access systems ensures consistent door solutions and enables us to implement individual requirements.



# The wireless online access solution: Simple, secure and convenient

Working and living without boundaries – convenient and secure. That is what the «eAccess» wireless online access system offers you.

Controlled access to all rooms in a building with just a few clicks of the mouse and doors opening for authorised people – «eAccess» by Glutz makes all this possible.

As a virtually unrestricted, scalable and comprehensive solution, the system can be adapted seamlessly to meet all your needs and fit any structural conditions, be it in a new or an existing building.

# Suitable for every building

The «eAccess» wireless online access system integrates seamlessly into any commercial, public or residential building.

Key features of the system are the easy PC-based programming, efficient user management and simple access control using time or location-restricted authorisation options. Thanks to plug-and-play, «eAccess» can be installed quickly and easily. The flexible «eAccess» access system can also be combined quite easily with systems from third-party providers.

#### The advantages:

## For planners:

A partner for all door solutions. «eAccess» can be Convenient and intuitive to operate used in new builds or existing buildings.

## For operators:

Smart programming for access points. Minimal administrative effort. Modifications are quick and easy to implement. High level of usage transparency for the installed equipment.

# For users:

with minimal effort.

## For installers:

Quick and easy installation (plug-andplay). Easy integration with third-party systems.



# Bespoke solutions

«eAccess» by Glutz provides the perfect access solution, whatever the requirements, size or situation, for commercial and administrative buildings or for luxury and high-end residential buildings.

# «eAccess» means security and convenience for every kind of building:

- Care homes, hospitals
- Small and medium-sized companies
- Administrations and local authorities
- Educational facilities, schools and nurseries
- Industrial and service companies
- Apartment buildings
- Dwellings

# «eAccess» means security in every respect: Access:

The standard versions of all «eAccess» components can be parametrised to the desired performance criteria. The wireless connection is secure, thanks to encrypted data transmission.

## Investment security:

Thanks to its flexible expansion options, the system offers maximum investment security, starting from the basic version. It can be upgraded at any time.

## Usage transparency:

Individual access authorisations can be time restricted and all the activity for every door can be recorded and traced. The programming and management of the authorisations varies according to individual needs.

## Standards:

All the elements and technologies used by «eAccess» meet the highest requirements set down in the EN standards.

# Convenient living

With «eAccess», unlocking doors is convenient and contact-free. It's the ideal solution for any lifestyle – even for people with limited mobility. «eAccess» opens doors and gates. Whether it's a house, apartment, driveway, garage or letterbox, all doors can be opened quickly and easily with a choice of different identification media. The identification devices respond to the G-Line clip, the G-Line card, the «mAccess» Pro design key or a code.

## Practical

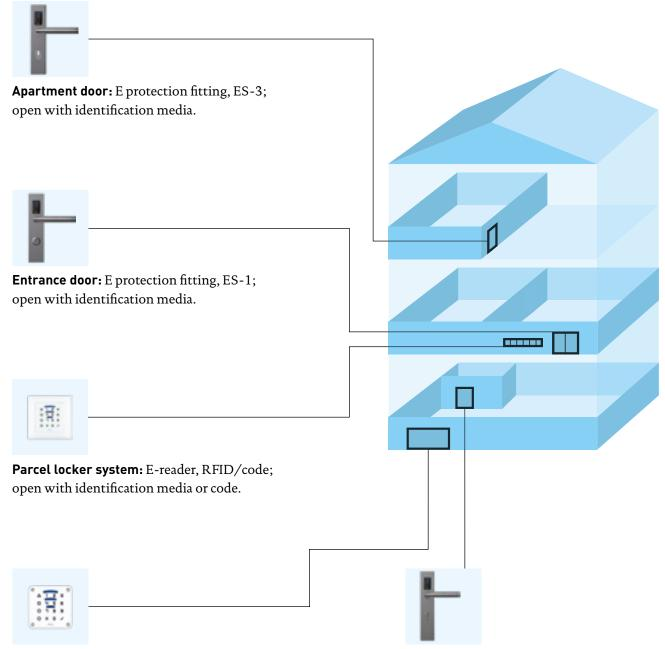
Tradespeople, care workers, parcel carriers and other authorised people can be issued with time restricted access to selected rooms while you are away.





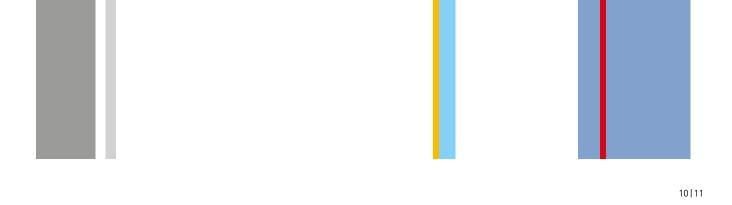


# System overview in the home




**Access to underground garage:** E-reader RFID/code; open with identification media or code.

**Laundry room:** E organisation fitting; open with identification media.





Easy access for authorised residents



Living without barriers, at home or in a special facility

# Work securely and flexibly

Be it a commercial or an administrative building, the security requirements for people and property are ever increasing. «eAccess» is the perfect solution to meet these needs. It controls the access of each individual user – by time and location, customised to their respective requirements.


## Simple programming

With «eAccess», specific access authorisations are created quickly and easily for each individual employee, resident, contractor or visitor. All identification devices and media used by the system can be programmed and controlled centrally from one PC. The definitions for who is permitted to enter, when and where, are created in no time at all. Just seconds later, the office door recognises the right employee, the E-reader outside the server room recognises the IT technician or the care home bedroom door recognises the nurse. Temporary access authorisations for the likes of meeting rooms can be programmed just as easily.

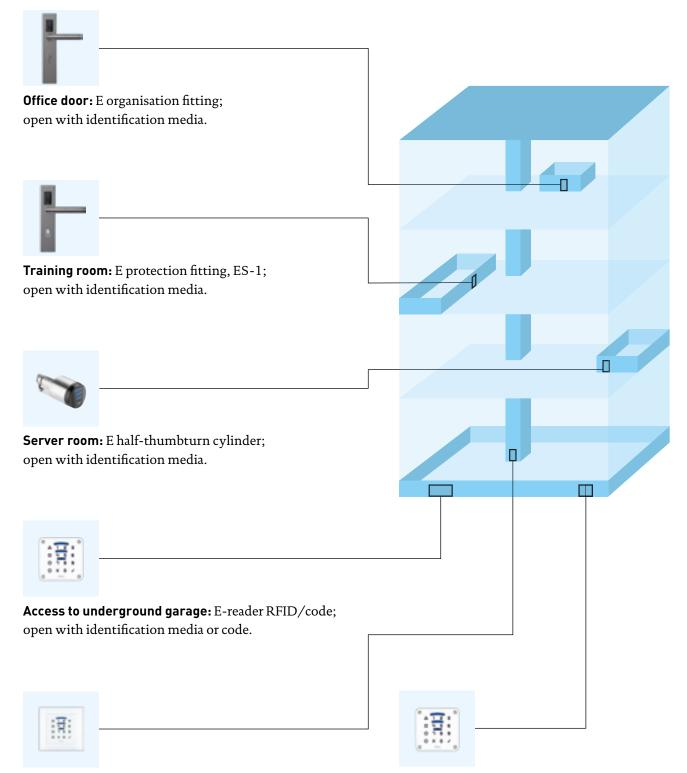
## **Customised security**

«eAccess» is customised precisely to the particular security requirements. Each door and each access point in the building has an individual risk profile. High-security zones are given an E protection fitting and doors with a lower risk are equipped with the E organisation fitting. The identification media are also selected in relation to the level of risk, ranging from the G-Line clip, G-Line card, «mAccess» Pro design key, right through to just using a code. The «eAccess» identification devices record all activity. If necessary, the stored data can be used to reconstruct specific events.






# System overview in the workplace




**Lift:** E-reader RFID/code with selective floor control; control with identification media or code.

**Entrance door:** E-reader IP55 RFID/code; open with identification media or code.



Efficiency meets convenience: one system for the whole building



Glutz «eAccess» – ideal for security sensitive companies

# Simple programming

It has never been easier to personalise access. Just one PC, one system card and a NET wireless dongle is all you need to programme «eAccess» throughout an entire building, regardless of whether it is a residential or an office building. For large buildings or multiple locations, the programming is done via NET Gateways and NET Repeaters.

The Glutz «eAccess» software immediately detects all components using plug-and-play. The desired characteristics can be assigned with just a few clicks.

Wireless programming in real time: just plug the NET wireless dongle into a USB port on your PC and the Glutz «eAccess» software will record any «eAccess» components within wireless range of the dongle. The individual identification devices can now be programmed quite easily with the user-friendly interface in the «eAccess» software. The input is sent to the identification devices by the NET wireless dongle. NET Repeater Plus units can be used to cover distances in excess of 30 metres.

#### Networking over long distances

Using the NET Gateway, larger buildings or several offices can be networked to form one efficient overall system. The data is sent to the NET Gateways via LAN/WLAN (TCP/IP). They then forward the signals wirelessly to the local «eAccess» components. In this way, the access systems in all locations are controlled from one PC.




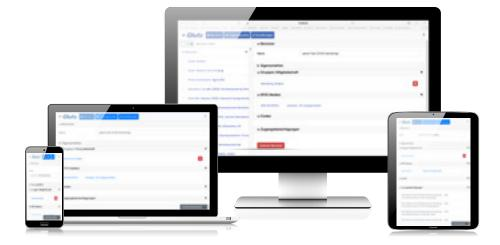
NET wireless dongle:

Local wireless access to the wireless online access system



**NET Gateway:** Network access to the wireless online access system





## «eAccess» software:

All «eAccess» components can be configured and controlled using the selected software.

# Intelligence in the palm of your hand

«eAccess» has the right identification media to suit every need: a G-Line clip, a G-Line card, an «mAccess» Pro design key or a code – just select the one you want and open up a whole new dimension in convenient access.

#### Media detection made simple

The «eAccess» software automatically reads the identification media via the NET wireless dongle or other chosen identification device.

#### Lost your identification media?

No problem – in «eAccess», the access rights are stored on the «eAccess» components, not on the access medium itself. The authorisations can be deleted with just a few clicks of the mouse and then immediately updated wirelessly on the identification devices. New users receive their access rights in the same way.

## Additional useful features

People with limited mobility often need more time to access places. A criterion that increases this time accordingly can be stored on their identification media. Glutz access media are truly multi-talented – they can also communicate with food vending machines or with existing time recording and production data acquisition systems.



**G-Line clip:** The standard key fob with RFID technology



**G-Line card:** The standard ID card with RFID technology



**«mAccess» Pro design key:** The standard key with RFID technology

# Secure and reliable technologies

«eAccess» also offers security for your investment, as Glutz exclusively uses technologies that will still be effective and secure in the future. Thanks to their precise data transmission and maximum security, they provide protection against unauthorised access.

## Wireless online technology

The «eAccess» wireless components communicate on the 868 MHz frequency (industry standard). The encrypted data transmission (3DES) ensures maximum security. Despite wireless communication, the «eAccess» components are distinguished by their very low energy consumption, as the devices only send data whilst updating. Emission levels are several times lower than those of a smartphone.

## RFID

Radio frequency identification ensures automatic identification by using electromagnetic waves. «eAccess» uses the 13.56 MHz Mifare standard (Mifare DESFire EV1/EV2). The 3DES encryption guarantees maximum security.

## Code

RFID/code E-readers have a code keypad in addition to RFID. The code length can be selected freely between 1 and 12 digits.

((( • )))
868



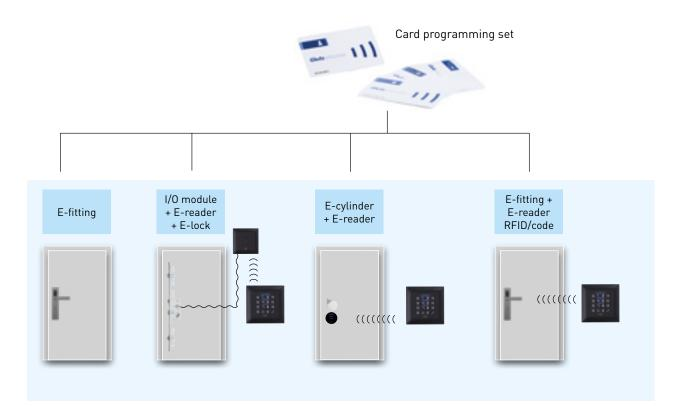





Bespoke solutions: whether it's for high-end residential buildings, commercial and administrative buildings or for nursing homes, care homes and hospitals – the «eAccess» system by Glutz offers the ideal solution for convenient and secure access. The programming and management of the «eAccess» components is quick, easy and determined by the size of the property as well as individual needs. There are various programming methods available for doing this.

#### Programming using cards

Programming using cards is suitable for smaller solutions. It does not require a PC or any software. The user media can of course, be programmed and individually managed on all «eAccess» components.

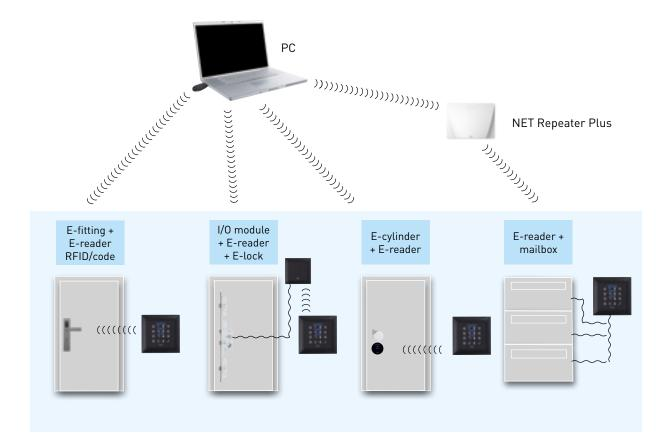




# For medium-sized organisations, commercial or residential buildings

# Software-based programming – one location

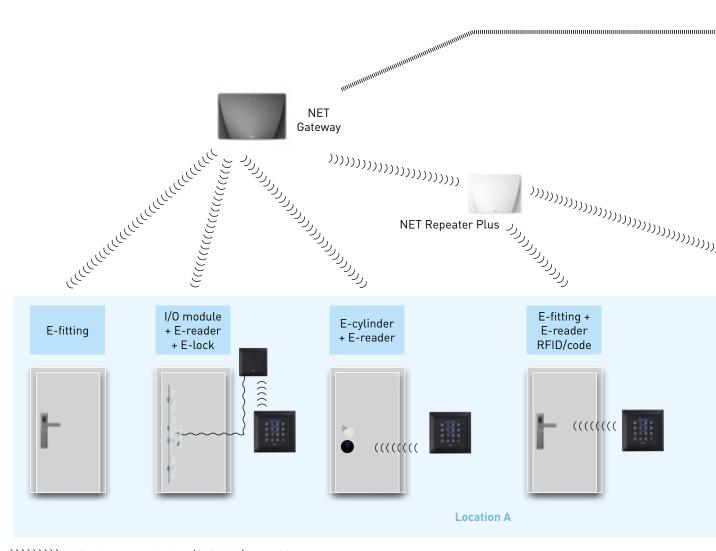
For solutions at a larger location, «eAccess» components can be programmed and managed wirelessly using a PC and the NET wireless dongle. Distances over 30 metres and between different floors can easily be made accessible by using NET Repeater units.



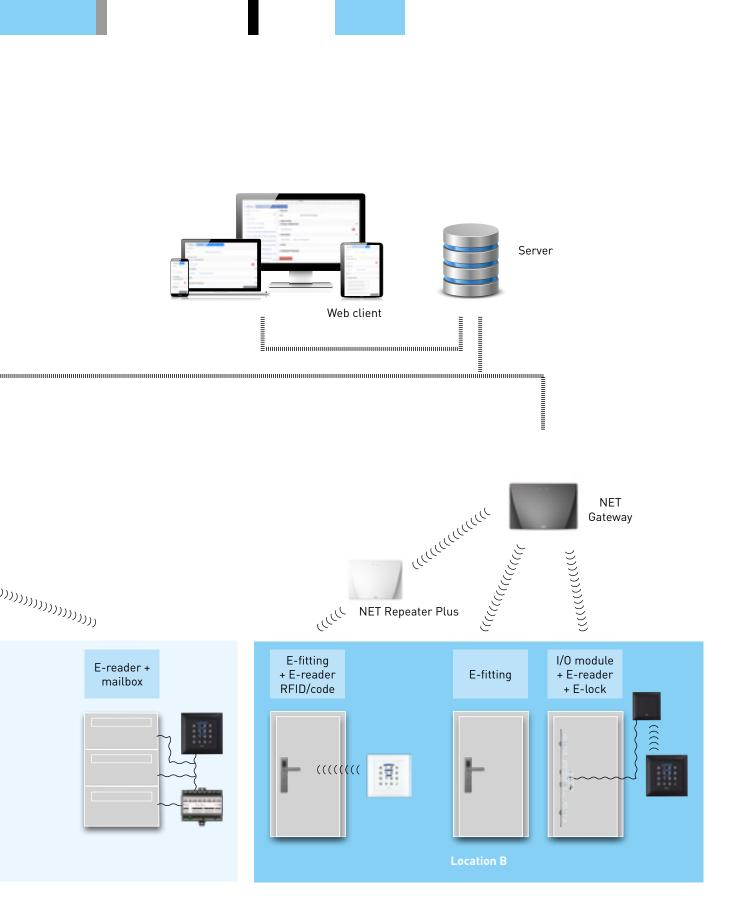
# For bigger organisations or commercial buildings

# Programming for larger and decentralised locations

The «eAccess» components in the main building are configured wirelessly using a PC – just like SMEs or residential buildings. Programming the system via remote access is easy and cost-effective also for remote locations in larger organisations. For programming components in remote locations, the system establishes contact with the local NET Gateways via the server and LAN/ WLAN (TCP/IP). The high-performance NET Gateways receive the information from the headquarters and forward it wirelessly to the local identification devices.



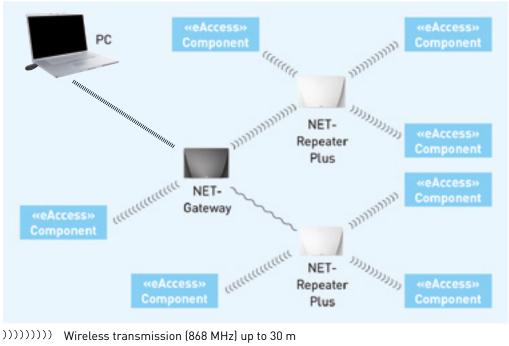
Transmission via LAN/WLAN (TCP/IP)



22|23



# Multipoint capability: controlled access from a PC



 $\sim$  Cable transmission (RS485)

Transmission via LAN/WLAN (TCP/IP)

«eAccess» by Glutz offers unrivalled benefits. No other access system is easier to install, programme and operate.

The «eAccess» NET Repeater Plus and NET Gateways, each with a range of up to 30 metres, communicate with each other and with several other «eAccess» components.

## The advantage:

Even in large building complexes, all identification devices can be controlled and programmed via the wireless network from a single PC. This makes the system efficient and cheaper to program and maintain.

# Know what is happening at all times, thanks to bi-directional data synchronisation

The «eAccess» components are automatically synchronised wirelessly with the software. During this process, amended user rights are loaded onto the «eAccess» components and the event memory, the status of the digital inputs, the battery status and other status data is uploaded to the software.

## Faults in the wireless network?

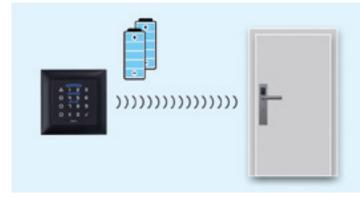
No problem – the identification devices also work reliably in the event of a network failure, as the current authorisations are stored on each individual device. All events are also stored temporarily on the device and are automatically available in the software following the malfunction.

# Advantages of battery operation

# Wireless from E-reader to E-fitting, thanks to pairing

- Easy addition of a code to an existing E-fitting
- ▶ Unique connection of RFID/code E-reader with an E-fitting using pairing
- ▶ Both devices are battery-operated, so there's no need for complex cable installation or expensive fitting of a motorised lock

This means that when you return home after playing sport, you only have to enter a code to access the building. Or a temporary code can be assigned to a tradesperson, so that your washing machine can be repaired while you're out. Or your neighbour can water the plants without needing an identification medium.



## Effortless retrofitting due to battery operation

Most «eAccess» identification devices work in battery mode.

## The advantage:

Wireless installation makes retrofitting during building conversions and renovations extremely easy. Energy consumption is also low: on average, the batteries only need to be changed every three years.

## The advantages of «eAccess» at a glance:

- ▶ Complete solution from a single source: from the → Software programming for commercial and mechanics to the electronics
- Secure and modern technologies: RFID, code, wireless
- System programming for small organisations or dwellings: simple handling as a result of card programming
- residential buildings: wirelessly from the PC directly to the «eAccess» components
- Simple wireless installation: battery mode and plug-and-play
- ▶ For each risk profile: protection and organisational components

# Performance for programming

# Performance characteristics

<b>Glutz «eAccess»</b> Communication RFID technology	Glutz Wireless Access 868 MHz, RS485, TCP/IP Mifare DESFire EV1/EV2, 13.56 MHz
Identification devices	
RFID media	Mifare DESFire EV1/EV2 and ISO-14443-A (UID)
Number of access authorisations	3,000 to 15,000 dynamic
Time function	Up to 126 time profiles, start and end date, automatic daylight savings time adjustment, free passage time, holiday calendar
Events log	Min. 3,000 entries (ID media, date, time, event)
Operating modes	Factory, Single
Programming	Cards or software
Communication	Data exchange takes place via Glutz Wireless Access (868 MHz) or cable (RS485)
Encryption	3DES/AES
Battery life	50,000 cycles or up to 3 years in standby, at room temperature with lithium batteries

# Programming media





<b>Card programming</b> Function Security Operating modes	Software-independent programming of devices Authority over system card Single (no time options possible)
Software programming Function Languages Number of media Number of access points Security Operating system	Unlimited number of objects, persons and groups of persons, ID media, location, building and access point management, access rights, time profiles, events log, device configuration, automatic wireless network layout, multi-client capability, individual user rights, import/ export functions, reporting functions, universal interfaces DE, FR, EN, IT, NL 500,000 100,000 NET wireless dongle and system card or software licence, access with individual login Windows, Mac OS, Linux

# Identification media for convenient access

	G-Line clip	Mifare DESFire EV1/EV2 4 kB, 13.56 MHz Third-party applications are supported White and black, design: G-Line Waterproof to 3 metres
Clinite executions	G-Line card/C-Line card	Mifare DESFire EV1/EV2 4 kB, 13.56 MHz Third-party applications are supported Credit card format Design: G-Line or C-Line (customer-specific)
	«mAccess» Pro design key	Mifare DESFire EV1/EV2 4 kB, 13.56 MHz Third-party applications are supported Reversible key with coloured design bow and RFID transponder
	IP40 RFID/code E-reader Identification Power supply Housing Colour Inputs/outputs Protection class	RFID/code Battery or mains operation (12–24 V DC) Surface-mounted and flush-mounted White or black 2x relay and 2x input (in mains operation) IP40
	IP55 RFID/code E-reader Identification Power supply Housing Colour Inputs/outputs Protection class	RFID/code Battery or mains operation (12–24 V DC) Surface-mounted White or black 2x relay and 2x input (in mains operation) IP55





## E organisation fitting Identification Layout

Handle

Power supply Variants Protection class Approvals Area of application

E protection fitting Identification media Layout

Handle



## Power supply Variants Protection class Approvals Area of application

#### RFID

RFID

Battery and analysis electronics located internally, reader unit located externally External handle engaged, blocked handle, can be switched between DIN left hand or DIN right hand Battery or mains operation Public, private Steel, ES1, ES3 EN 1906, Class 4, DIN 18257 Exterior and interior doors



E organisation fitting (short) Identification Layout

Handle

Power supply Variants Protection class Approvals Application area

#### RFID

Reader unit, battery, analysis electronics and mechatronics located externally External handle engaged, freewheeling, can be switched between DIN left hand or DIN right hand Battery operation Public Steel EN 1906, Class 4 Interior doors

Reader unit, battery, analysis electronics and mechatronics located externally External handle engaged, freewheeling, can be switched between DIN left hand or DIN right hand Battery operation Public, WC Steel, ES1 EN 1906, Class 4, DIN 18257 Exterior (ES1) and interior doors











## **E double thumbturn cylinder EM** Identification Layout

Version Special functions

Protection class Approvals Area of application

# E half-thumbturn cylinder

Identification Layout Version Special functions

Protection class Approvals Area of application

**E double cylinder EE** Identification Layout

Version Special functions

Protection class Approvals Area of application

**E padlock** Identification Layout

Special functions

Protection class Approvals Area of application

## RFID

Exterior E thumbturn with access control function and battery, interior with mechanical thumbturn Round (RZ) or Europrofile (PZ) Freewheeling function (FZG), anti-panic function (FAP) for profile cylinders IP65 EN 15684 Interior/exterior doors

#### RFID

Exterior E thumbturn with access control function and battery Round (RZ) or Europrofile (PZ) Freewheeling function (FZG), anti-panic function (FAP) for profile cylinders IP65 EN 15684 Interior/exterior doors, key switches, cabinet doors, tubular safe

#### RFID

Exterior E thumbturn with access control function and battery Round (RZ) or Europrofile (PZ) Freewheeling function (FZG), anti-panic function (FAP) for profile cylinders IP65 EN 15684 Interior and exterior doors

#### RFID

Exterior E thumbturn with access control function and battery Freewheeling function (FZG), anti-panic function (FAP) for profile cylinders IP65 EN 15684 Barrier systems, roller shutters, warehouses and archive containers

# Purposeful control – simple communication





I/O extender 8R8I Function Inputs/outputs Communication Power supply Installatio



Installation method	DIN rail
I/O module 2R2I Function Inputs/outputs Communication Power supply Installation method	Control of motorised locks, electrical consumers Receipt of electrical switching commands, can be used as simple NET Repeater Plus, range up to 10 m 2x relay and 2x input Glutz Wireless Access (868 MHz), RS485 2-wire Mains operation (12–24 V DC) Surface-mounted and flush-mounted
<b>NET wireless dongle</b> Function Interface	For programming of devices via Glutz Wireless Access (868 MHz) Reading and writing to RFID media Carrier of safety-related data USB interface
<b>NET Repeater Plus</b> Function Installation Communication Power supply Colours	Wireless range extension with repeating, range up to 30 m No network knowledge required Glutz Wireless Access (868 MHz); RS485 2-wire Mains operation (12–24 V DC) Black or white
<b>NET Gateway</b> Function Communication Power supply Colours	Wireless range extension via Ethernet network (TCP/IP) Range up to 30 m Glutz Wireless Access (868 MHz); RS485 2-wire PoE or mains operation (12–24 V DC) Black or white


Selective control of locker and lift systems

8x relay, 8x input, cascadable 8/16/24/32

Mains operation (12–24 V DC)

RS 485 2-wire





#### Glutz AG

Segetzstrasse 13, 4502 Solothurn, Switzerland Tel. +41 32 625 65 20, Fax +41 32 625 65 35 info@glutz.com, www.glutz.com

#### Glutz Deutschland GmbH

Schmalenhofer Strasse 61, 42551 Velbert, Germany Tel. +49 2051 8013 51-0, Fax +49 2051 8013 51-15 info-de@glutz.com, www.glutz.com

## Glutz GmbH Österreich

St. Oswalder Strasse 5c, 4293 Gutau, Austria Tel. +43 7946 20506, Fax +43 7946 20506-10 info-at@glutz.com, www.glutz.com

#### Glutz UK Ltd.

11 Finch Drive, Springwood Industrial Estate Braintree CM7 2SF, United Kingdom Tel. +44 1376 348 808, Fax +44 1376 348 848 info-uk@glutz.com, www.glutz.com

www.glutz.com